RIFLESCOPES

NIGHT VISION

RED DOT SIGHTS

MAGNIFIERS

SIGHT MARK®

BINOCULARS

SPOTTIING SCOPES

LASER SIGHTS

BORESIGHTS

MAKE YOUR MARK

At Sightmark, we are committed to bringing your outdoor, hunting and shooting world into focus with world-class optic and firearm accessory solutions.

About Us / Table of Contents 2

SIGHTMARK Reticles 4 - 5

WRAITH 4K Digital Riflescopes 6 - 7 WRAITH 4K Digital Monocular 8 - 9 WRAITH HD Digital Riflescopes 10 - 11

Influencer - TJ Branch 12 - 13

LATITUDE Riflescopes 14 - 15 PRESIDIO Riflescopes 16 -17 CORE TX Riflescopes 18 -19 CORE HX Riflescopes 20 - 21

22 - 23

ULTRA SHOT R-SPEC Sights 24 - 25 ULTRA SHOT A & M-SPEC Sights 26 - 27
MINI SHOT A-SPEC Sights 28 - 29
MINI SHOT M-SPEC Sights 30 - 31

CORE SHOT Sights 32 - 33 SOLAR SERIES Sights 34 - 35 WOLVERINE - MTS Sights 36 - 37

38 - 39

Influencer - Matt Banes 40 - 41


MAGNIFIERS 42 - 43

LATITUDE Spotting Scopes
SOLITUDE Spotting Scopes
SOLITUDE XD Binoculars
44 - 45
46 - 47
48 - 49

SOLITUDE Binoculars 50 - 51
LOPRO LASER/LIGHT Sights 52 - 53
ACCUDOT Laser Boresights 54 - 55

LASER Boresights 56 - 57

PAGE: 18 – 19 MODEL: \$4444145



PRESIDIO 5-30X56





PAGE: 18 – 19 Model: SM13



RIFLESCOPE

PRESIDIO 3-18X50

RIFLESCOPE

PRESIDIO 1-6X24

PAGE: 58 - 59 MODEL: SM280

- POWERS ANY UNIT THAT USES A USB CABLE FOR CHARGING
 TOOLLESS PICATINNY QD

- 6,000 MAH
 RECHARGEABLE LITHIUM-POLYMER
 UNIVERSAL USB TYPE A

QUICK DETACH MINI BATTERY PACK

PAGE: 32 - 33 MODEL: SM26

- FEATURES:
 RMR FOOTPRINT
 AUTOMATIC BRIGHTNESS ADJUSTMENTS
- DUAL POWER ABILITY

MINI SHOT M-SPEC M2- SOLAR

M - SPEC



WRAITH 4K MINI 4-32X40



DIGITAL DAY/NIGHT RIFLESCOPE

WRAITH 4K MINI 2-16X32



DIGITAL DAY/NIGHT MONOCULA

WRAITH 4K MONOCULAR



1 X 8 DIGITAL ZOOM
 4K IMAGING
 IR ILLUMINATOR
 FULL COLOR DAYTIME IMAGING
 2 NIGHT VISION MODES
 VIDEO AND AUDIO RECORDING

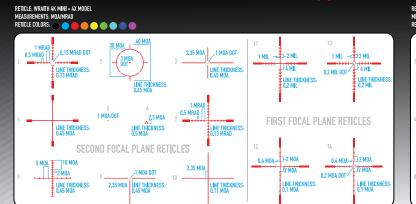
MINI SHOT M-SPEC M3- SOLAR

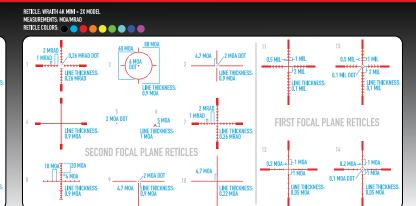


SIGHTMARK RETICLES

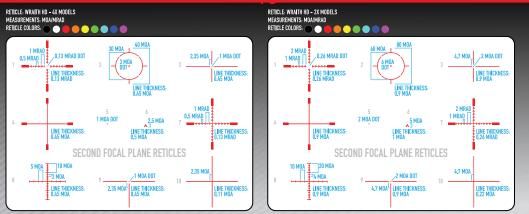


WRAITH 4K MINI RIFLESCOPES pg 22-23

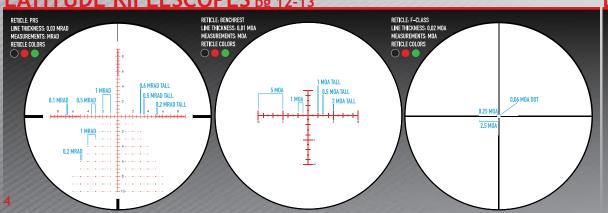




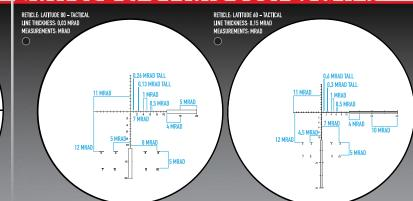
WRAITH HD RIFLESCOPES pg 22-25



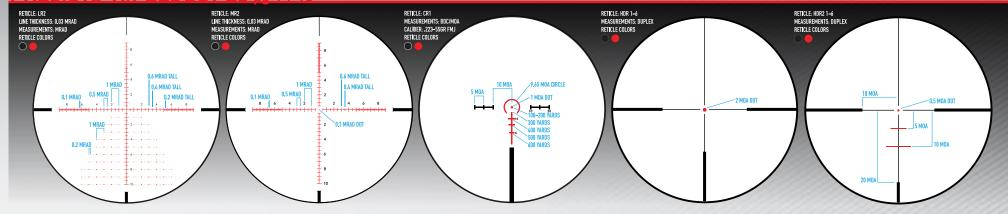
LATITUDE RIFLESCOPES pg 12-13



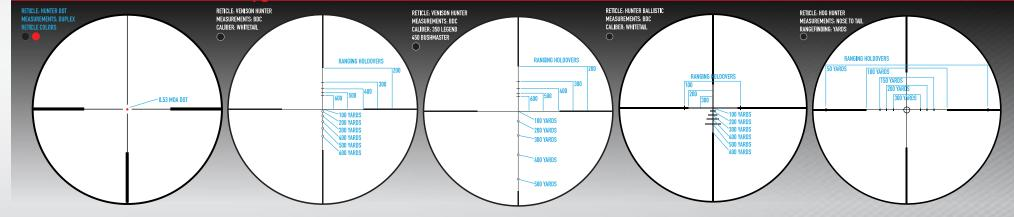
LATITUDE SPOTTING SCOPES pg 44-45



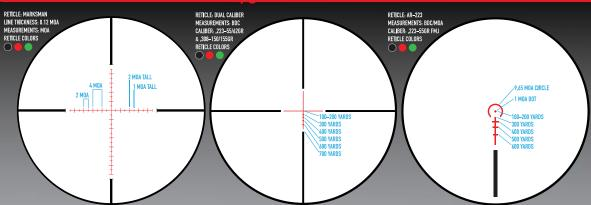
PRESIDIO RIFLESCOPES pg 14-15



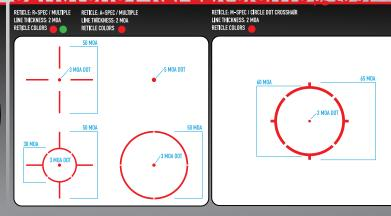
CORE HX RIFLESCOPES pg 18-19



CORE TX RIFLESCOPES pg 16-17



ULTRA SHOT REFLEX SIGHTS pg 28-31



Few riflescopes possess the staggering features of the Wraith 4K Mini Family. Their 4K (3840x2160) CMOS sensor provides the clearest digital night vision imaging—and greatest detection range—of any commercially-available riflescopes. Technologically, Wraith 4K Minis dwarf the competition: Built-in videorecording, variable digital zoom and full-color, HD imaging on a flawless 1280x720 FLCOS screen. For its space-saving size and incredible price-point, the Wraith 4K Mini is amongst the finest riflescopes in the world today.

.308

FULL COLOR HD DISPLAY

ON-BOARD RECORDING

EASY ACCESS BATTERIES

DAY OR NIGHT **OPERATION**







WRAITH 4K MINI 4-32X40

MAGNIFICATION	OBJECTIVE LENS	CAMERA RESOLUTION	FRAME RATE	MOUNT TYPE	ILLUMINATOR TYPE	NV DETECTION RANGE	DIMENSIONS	WEIGHT	BATTERY	
4x Optical 1-8x Digital	40	3840 x 2160 with Recording	Up to 60 fps (Interpolated)	Picatinny Fixed	IR 850nm LED Mountable	up to 300 yds up to 274 m	6.53 x 3.03 in 166 x 77 mm	37.6 oz 1066 g	2x CR123A up to 4.4 hrs	




RETICLE: 14-PATTERN
MIL/MOA
1280 X 720 FLCOS DISPLAY
COLOR:







										4
MAGNIFICATION	OBJECTIVE LENS	CAMERA RESOLUTION	FRAME RATE	MOUNT TYPE	ILLUMINATOR TYPE	NV DETECTION RANGE	DIMENSIONS	WEIGHT	BATTERY	Ů
2x Optical 1-8x Digital	32 mm	3840 x 2160 with Recording	Up to 60 fps (Interpolated)	Picatinny Fixed	IR 850nm LED Mountable	up to 300 yds up to 274 m	6.3 x 3.03 in 160 x 77 mm	21.6 oz 612 g	2x CR123A up to 4.4 hrs	









MOUNT: PICATINNY FIXED Model: SM18041.01

WRAITH MINI LONG ACTION MOUNT

WORKS	RIFLE	TORQUE SPEC	TORQUE SPEC	MATERIAL
WITH	TYPE	HEX	RINGS	
Wraith 4K Mini models	Bolt Action –	30 - 40 in-lb	30 - 40 in-lb	6061-T6
	Multiple Positions	3.4 - 4.5 N.m	3.4 - 4.5 N.m	Aluminum

NIGHT: BLACK & WHITE

WRAITH 4K

Sightmark's Wraith 4K Monocular is an optic with multi-mounting versatility. Evolved from the Wraith 4K Mini, this helmet-, handheld- or rifle-mounted optic provides users with a digital night vision optic that is technologically advanced and potentially hands-free. With 1-8x digital zoom, video-recording capabilities and a sleek polymer housing, this optic represents the future of digital night vision. Its auto-adjusting, integrated IR light is ideal for various environmental conditions, and its easy mounting & dismounting make the Wraith 4K Monocular a must-have for Sightmark customers!



HELMET MOUNTABLE

ON-BOARD RECORDING

4K DIGITAL IMAGING

BUILT-IN IR LIGHT

INCLUDES

WEAPON MOUNTABLE









IELMET MOUNT OPTION







1280 X 720 FLCOS DISPLAY Model: SM18050

WRAITH 4K MONOCULAR

MAGNIFICATION	LENS	RESOLUTION	FRAME RATE	TYPE	TYPE	RANGE	DIMENSIONS	WEIGHT	BATTERY	
1x	17 mm	3840 x 2160 with Recording	Up to 180 fps @ 720p	NCG Mount And Picatinny	Integrated / Automatic	200 yds 183 m	5.15 x 2.75 in 131 x 70 mm	13 oz 340 g	2x CR123A up to 4.4 hrs	

SIGHT MARK

WRAITH HD

Sightmark digital night vision devices unlock the mysteries of the night with premium light-gathering technology, digital processing, high-resolution displays and advanced sensors compatible with safe daytime operation, turning your pursuits into 24-hour opportunities.



FULL COLOR HD DISPLAY

ON-BOARD RECORDING

DETACHABLE IR ILLUMINATOR

DAY OR NIGHT OPERATION





WRAITH HD 4-32X50





5 4 7

RETICLE: 10-PATTERN
MIL/MOA
1280 X 720 FLCOS DISPLAY
COLOR:
MODEL: SM18021

RETICLE: 10-PATTERN
MIL/MOA
1280 X 720 FLCOS DISPLAY
COLOR:

WRAITH HD 2-16X28

DAY: FULL COLOR

NIGHT: BLACK & WHITE

MAGNIFICATION	OBJECTIVE LENS	CAMERA RESOLUTION	FRAME RATE	MOUNT TYPE	ILLUMINATOR TYPE	NV DETECTION RANGE	DIMENSIONS	WEIGHT	BATTERY
2x Optical	28 mm	1920 x 1080	Up to 60 fps	Picatinny	IR 850nm LED	up to 200 yds	10 x 2.6 in	33.6 oz	4x aa
1-8x Digital		with Recording	(Interpolated)	Fixed	Adjustable	up to 183 m	255 x 65.5 mm	952 g	up to 4.5 hrs



MOUNT: PICATINNY FIXED MODEL: SM18011.01

WRAITH LONG ACTION MOUNT

WORKS	RIFLE	TORQUE SPEC	TORQUE SPEC	MATERIAL
WITH	TYPE	HEX	RINGS	
Wraith HD and	Bolt Action –	30 - 40 in-lb	30 - 40 in-lb	6061-T6
Wraith 4K models	Multiple Positions	3.4 - 4.5 N.m	3.4 - 4.5 N.m	Aluminum



TJ BRANCH

TJ Branch is a classic, born-and-bred American hunter. Raised in rural South Carolina, he harvested his first deer at age eight and has been 'hooked' on hunting ever since! Guided by veteran hunters, TJ quickly developed into a quintessential outdoorsman, learning valuable lessons about wildlife, firearms and the importance of responsible conservation.

As a young man, TJ spent untold hours on Mills Scoggins farm, absorbing precious knowledge about gunsmithing, livestock management and the importance of the hunting legacy. TJ learned first-hand about the dangers of invasive species—especially feral hogs—and he's immensely experienced in hunting, trapping and reducing the wild pig populations that ravage farms across the U.S.

TJ loves building, fixing, sighting and firing guns. He has become a local legend in his hometown, able to diagnose and fix virtually any firearm-related issue that comes across his workbench. As a Second Amendment advocate, TJ preaches responsible firearm usage, and he's not shy about sharing his knowledge with anyone who asks!

TJ primarily uses Sightmark Wraiths on his various rifles. He loves the versatility offered by digital night vision, and he states, "I wouldn't change anything about these products. At least 20 of my close friends have started using Wraiths on my recommendation, and I haven't heard a single negative comment from them. Not one."

Whether he's filling up his freezer for the winter or helping local farmers protect their livelihoods, TJ trusts Sightmark to get the job done, and he's confident Sightmark can help you Make Your Mark.





LATITUDE

When it comes to precision shooting, Latitude riflescopes deliver premium optic performance. From high-stakes one-shot opportunities and dynamic PRS challenges and slow-fire, extended-distance shooting, Latitude Riflescopes deliver big on best-in-class precision riflescope features including first-and second-focal-plane reticles, MOA and MRAD options, illuminated reticles, adjustable parallax and diopters, external zero-stops, 34 mm tube platforms and our lifetime warranty.



ROBUST MAGNIFICATION RANGE

OVERSIZED, HIGH-PROFILE TURRETS

34 MM TUBE

SUN SHADE

UP TO 60MM OBJECTIVE LENS







RETICLE: F-CLASS MOA 2ND FOCAL PLANE COLOR: O O MODEL: SM13042FTR

RETICLE: PRS
MIL
1ST FOCAL PLANE
COLOR: O
MODEL: SM13042PR

LATITUDE 6.25-25X56

MAGNIFICATION X OBJECTIVE LENS	TUBE DIAMETER	EYE RELIEF	FIELD OF VIEW @100 YDS/M	PARALLAX SETTING	ADJUSTMENT VALUE	WIND/ELEV. ADJUSTMENT	DIMENSIONS	WEIGHT	BATTERY
6.25-25 x 56 mm	34 mm	4.7 - 4.2 in 120 - 107 mm	16.1 – 4 ft 4.9 – 1.2 m	20 yds - ∞ 18 m - ∞	1/4 moa .1 mil	70 moa/ 110 moa 20 mil / 31 mil	13.77 x 2.95 in 350 x 75 mm	33.1 oz 938.4 g	CR2032



RETICLE: F-CLASS MOA 2ND FOCAL PLANE COLOR: • • • MODEL: SM130A3FT

LATITUDE 8-32X60

MAGNIFICATION X OBJECTIVE LENS	TUBE DIAMETER	EYE RELIEF	FIELD OF VIEW @100 YDS/M	PARALLAX SETTING	ADJUSTMENT VALUE	WIND/ELEV. ADJUSTMENT	DIMENSIONS	WEIGHT	BATTERY
8-32 x 60 mm	34 mm	4.7 - 4.2 in 120 - 107 mm	12.4 – 4.3 ft 4 – 1 m	20 yds - ∞ 18 m - ∞	1/8 moa	70 moa / 110 moa	14.05 x 2.95 in 357 x 75 mm	36.2 oz 1026.3 a	CR2032



RETIC MOA 2ND F COLO MODE

RETICLE: F-CLASS Moa 2nd focal plane Color: • • • Model: 3m13044ftr RETICLE: BENCHREST MOA 2ND FOCAL PLANE COLOR: O M MODEL: SM130448R

LATITUDE 10-40X60

MAGNIFICATION X OBJECTIVE LENS	TUBE DIAMETER	EYE RELIEF	FIELD OF VIEW @100 YDS/M	PARALLAX SETTING	ADJUSTMENT VALUE	WIND/ELEV. ADJUSTMENT	DIMENSIONS	WEIGHT	BATTERY
10-40 x 60 mm	34 mm	4.1 - 3.8 in 104 - 96.5 mm	10 - 2.5 ft 3.04 - 0.76 m	20 yds - ∞ 18 m - ∞	1/8 moa	70 moa / 110 moa	14.05 x 2.95 in 357 x 75 mm	36.2 oz 1026.3 g	CR2032

Sightmark's Presidio Riflescope Family brings class and integrity to the world of shooting optics. Ideal for medium- and long-range shooting, Presidios utilize crystal-clear, illuminated reticles to give shooters unparalleled accuracy. Tactically designed, their simple attachment levers, zero stop turrets and beaded grip make Presidios the straightforward scopes of choice for shooters of all levels.



FAST-FOCUS EYEPIECE

ZERO STOP TURRETS

30MM TUBE

FIRST OR SECOND FOCAL PLANE









1ST FOCAL PLANE COLOR: O MODEL: SM1314218

RETICLE: HDR2 MOA 2ND FOCAL PLANE COLOR: — MODEL: SM13142HD

PRESIDIO 5-30X56

MAGNIFICATION X OBJECTIVE LENS	TUBE DIAMETER	EYE RELIEF	FIELD OF VIEW @100 YDS/M	PARALLAX SETTING	ADJUSTMENT VALUE	WIND/ELEV. ADJUSTMENT	DIMENSIONS	WEIGHT	BATTERY
5-30 x 56 mm	30 mm	3.74 in 95 mm	22 - 3.7 ft 6.7 - 1.1 m	20 yds - ∞ 18 m - ∞	.1 mil 1/4 moa	26 mil / 26 mil 80 moa / 80 moa	15.67 x 3.79 in 398 x 96 mm	33 oz 935.5 g	CR2032





MIL 1ST FOCAL PLANE COLOR:

MIL 1ST FOCAL PLANE COLOR: O MODEL: SM13141MR



MAGNIFICATION X OBJECTIVE LENS	TUBE DIAMETER	EYE RELIEF	FIELD OF VIEW @100 YDS/M	PARALLAX SETTING	ADJUSTMENT VALUE	WIND/ELEV, ADJUSTMENT	DIMENSIONS	WEIGHT	BATTERY
3-18 x 50 mm	30 mm	3.8 in 98.5 mm	36.7 - 6.1 ft 11.19 - 1.86 m	15 yds - ∞ 13.72 m - ∞	.1 mil	26 mil / 26 mil	13 x 3.74 in 331 x 95 mm	30.8 oz 873 g	CR2032







RETICLE: HDR Moa 2nd focal plane Color: O Model: SM13140HD

PRESIDIO 1-6X24

MAGNIFICATION X OBJECTIVE LENS	TUBE DIAMETER	EYE RELIEF	FIELD OF VIEW @100 YDS/M	PARALLAX SETTING	ADJUSTMENT VALUE	WIND/ELEV, ADJUSTMENT	DIMENSIONS	WEIGHT	BATTERY
1-6 x 24 mm	30 mm	2.83 - 3.35 in 72 - 85mm	111 - 18.33 ft 33.9 - 5.6 m	100 yds 91 m	1/2 moa	170 moa / 250 moa	10.5 x 2.4 in 266.4 x 61 mm	18 oz 510 g	CR2032

SIGHT 🌐 MARK

CORE TX

Specifically designed for precision performance in anything from tough CQB to long-range tactical environments, Core TX riflescopes promise a lifetime of shockproof, fogproof, dustproof and waterproof reliability.

.500NE

EXPOSED LOCKING TURRETS

30MM TUBES

ETCHED GLASS, ILLUMINATED RETICLES

STARTER RINGS FLIP-UP LENS COVERS



RETICLE: MARKSMAN MOA 2 XND FOCAL PLANE COLOR: OO MODEL: SM1307AMR

CORE TX 8.5-25X50

MAGNIFICATION X OBJECTIVE LENS	TUBE DIAMETER	EYE RELIEF	FIELD OF VIEW @100 YDS/M	PARALLAX SETTING	ADJUSTMENT VALUE	WIND/ELEV, ADJUSTMENT	DIMENSIONS	WEIGHT	BATTERY
8.5-25 x 50 mm	30 mm	4 - 3.7 in 102 - 94 mm	12.7 - 4.2 ft 4.2 - 1.4 m	10 yds - ∞ 9 m - ∞	1/8 moa	40 moa / 40 moa	14.1 x 2.5 in 358 x 63.5 mm	29 oz 822 g	CR2032





RETICLE: MARKSMAN MOA 2 ND FOCAL PLANE COLOR: O MODEL: SM13075MR

CORE TX 4-16X44

MAGNIFICATION X OBJECTIVE LENS	TUBE DIAMETER	EYE RELIEF	FIELD OF VIEW @100 YDS/M	PARALLAX SETTING	ADJUSTMENT VALUE	WIND/ELEV. ADJUSTMENT	DIMENSIONS	WEIGHT	BATTERY
4-16 x 44 mm	30 mm	4 - 3.7 in 102 - 94 mm	24.6 - 6.3 ft 8.2 - 2.1 m	20 yds - ∞ 18 m - ∞	1/4 moa	50 moa / 50 moa	13.7 x 2.5 in 350 x 63 mm	24 oz 680 g	CR2032



RETICLE: DUAL CALIBER MOA 2ND FOCAL PLANE COLOR: O O O MODEL : SM13072000

CORE TX 1-4X24

MAGNIFICATION X OBJECTIVE LENS	TUBE DIAMETER	EYE RELIEF	FIELD OF VIEW @100 YDS/M	PARALLAX SETTING	ADJUSTMENT VALUE	WIND/ELEV. ADJUSTMENT	DIMENSIONS	WEIGHT	BATTERY
1-4 x 24 mm	30 mm	4 - 3.7 in 102 - 94 mm	96.1 -24.1 ft 32 - 8 m	100 yds 91 m	1/2 moa	80 moa / 80 moa	9.64 x 2.5 in 245 x 63.5 mm	17 oz 482 g	CR2032



RETICLE: AR-223
MOA
2ND FOCAL PLANE
COLOR:
MODEL: SM13082AR 2

CORE TX 1-4X24

AGNIFICATION BJECTIVE LENS	TUBE DIAMETER	EYE RELIEF	FIELD OF VIEW @100 YDS/M	PARALLAX SETTING	ADJUSTMENT VALUE	WIND/ELEV. ADJUSTMENT	DIMENSIONS	WEIGHT	BATTERY
1-4 x 24 mm	30 mm	4 - 3.7 in 102 - 94 mm	102.5 - 25 ft 32 - 8 m	100 yds 91 m	1/2 moa	120 moa /120 moa	9.64 x 2 in 245 x 50.8 mm	16.2 oz 459 g	CR2032



Designed by hunters for hunters, Core HX riflescopes combine razor-sharp clarity, precise tracking and illuminated reticles to enhance accuracy and leverage success at the moment of truth.



RETICLES DESIGNED FOR HUNTING

CAPPED TURRETS

MULTI-COATED OPTICS

STARTER RINGS SCOPE COVER



RETICLE: HUNTER DOT Moa 2nd focal plane Color:

CORE HX 3-12X56

MAGNIFICATION X OBJECTIVE LENS	TUBE DIAMETER	EYE RELIEF	FIELD OF VIEW @100 YDS/M	PARALLAX SETTING	ADJUSTMENT VALUE	WIND/ELEV. ADJUSTMENT	DIMENSIONS	WEIGHT	BATTERY
3-12 x 56 mm	30 mm	4.3 - 3.8 in 109 - 96.5 mm	35.5 - 8.8 ft 11.8 - 2.9 m	20 yds - ∞ 18 m - ∞	1/4 moa	60 moa / 60 moa	12.7 x 2.6 in 323 x 65 mm	25 oz 708.7 g	CR2032



MOA 2ND FOCAL PLANE COLOR: ○

CORE HX 4-16X44 AO

MAGNIFICATION X OBJECTIVE LENS	TUBE DIAMETER	EYE RELIEF	FIELD OF VIEW @100 YDS/M	PARALLAX SETTING	ADJUSTMENT VALUE	WIND/ELEV. ADJUSTMENT	DIMENSIONS	WEIGHT	BATTERY
4-16 x 44 mm	1 in 25.4 mm	4.3 - 3.8 in 109 - 96.5 mm	24.8 - 6.2 ft 8.3 - 2.1 m	10 yds - ∞ 9 m - ∞	1/4 moa	50 moa / 50 moa	14.3 x 1.87 in 363 x 47.5 mm	16.2 oz 459 g	





ND FOCAL PLANE

RETICLE: HUNTER BALLISTIC

CORE HX 3-9X40

AGNIFICATION BJECTIVE LENS	TUBE DIAMETER	EYE RELIEF	FIELD OF VIEW @100 YDS/M	PARALLAX SETTING	ADJUSTMENT VALUE	WIND/ELEV, ADJUSTMENT	DIMENSIONS	WEIGHT	BATTERY	
3-9 x 40 mm	1 in 25.4 mm	4 - 3.7 in 101 - 94 mm	35.4 - 12.2 ft 11.8 - 4.1 m	100 yds 91 m	1/4 moa	70 moa / 70 moa	12.26 x 1.87 in 311.4 x 47.5 mm	14.2 oz 402.5 g		

RETICLE: VENISON HUNTER 450 BUSHMASTER

MOA 2ND FOCAL PLANE COLOR:



RIFLESCOPE COMPARISON



	Carried States	Contract of the second	Constitution of the last	Commission	Constitution of the last	The state of	The State of the S	Contract of the last of the la	The state of the s	The same	The state of the s		Contract of the last	Carlotte Contract	all the same	200	Contract of	Sand of the last o	-	-	-	No. of Street, or other Persons
SERIES	LATITUDE	LATITUDE	LATITUDE	LATITUDE	LATITUDE	PRESIDIO	PRESIDIO	PRESIDIO	PRESIDIO	PRESIDIO	PRESIDIO	CORE TX	CORE TX	CORE TX	CORE TX	CORE HX	CORE HX	CORE HX	CORE HX	CORE HX	CORE HX	CORE HX
MODEL#	SM13042PRS	SM13042FTR	SM13043FTR	SM13044BR	SM13044FTR	SM13142LR2	SM13142HDR2	SM13141LR2	SM13141MR2	SM13140CR1	SM13140HDR	SM13076MR	SM13075MR	SM13072DCR	SM13082AR.223	SM13080HDR	SM13069VHR	SM13068VHR	SM13068VHR-350L	SM13068VHR-450BM	SM13068HBR	SM13067HHR
MAGNIFICATION	6.25 - 25X	6.25 - 25X	8 - 32X	10 - 40X	10 - 40X	5 - 30X	5 - 30X	3 - 18X	3 - 18X	1 - 6X	1 - 6X	8.5 – 25X	4 - 16X	1 - 4X	1 - 4X	3 - 12X	4 - 16X	3 - 9X	3 - 9X	3 - 9X	3 - 9X	2 - 7X
OBJECTIVE LENS Diameter	56 mm	56 mm	60 mm	60 mm	60 mm	56 mm	56 mm	50 mm	50 mm	24 mm	24 mm	50 mm	44 mm	24 mm	24 mm	56 mm	44 mm	40 mm	40 mm	40 mm	40 mm	32 mm
EYE RELIEF	4.7-4.2in / 120-107mm	4.7-4.2in / 120-107mm	4.7-4.2in / 120-107mm	4.1-3.8in / 104-96.5mm	4.1-3.8in / 104-96.5mm	3.74in / 95mm	3.74in / 95mm	3.8in / 98.5mm	3.8in / 98.5mm	2.83-3.35in / 72-85mm	2.83-3.35in / 72-85mm	4-3.7in / 102-94mm	4-3.7in / 102-94mm	4-3.7in / 102-94mm	4-3.7in / 102-94mm	4.3-3.8in / 109-96.5mm	4.3-3.8in / 109-96.5mm	4-3.7in / 101-94mm	4-3.7in / 101-94mm	4-3.7in / 101-94mm	4-3.7in / 101-94mm	4.7-4in / 119-101.6mm
FIELD OF VIEW@ 100 YDS/M	16.1-4ft / 4.9-1.2m	16.1-4ft / 4.9-1.2m	12.4-4.3ft / 4-1m	10-2.5ft / 3.04-0.76m	10-2.5ft / 3.04-0.76m	22-3.7ft / 6.7-1.1m	22-3.7ft / 6.7-1.1m	36.7-6.1ft / 11.2-1.86m	36.7-6.1ft / 11.2-1.86m	111-18.3ft / 33.9-5.6m	111-18.3ft / 33.9-5.6m	12.7-4.2ft / 4.2-1.4m	24.6-6.3ft / 8.2-2.1m	96.1-24.1ft / 32-8m	102.5-25ft / 32-8m	35.5-8.8ft / 11.8-2.9m	24.8-6.2ft / 8.3-2.1m	35.4-12.2ft / 11.8-4.1m	35.4-12.2ft / 11.8-4.1m	35.4-12.2ft / 11.8-4.1m	35.4-12.2ft / 11.8-4.1m	54.4-14.4ft / 18.1-4.8m
TUBE DIAMETER	34 mm	34 mm	34 mm	34 mm	34 mm	30 mm	30 mm	30 mm	30 mm	30 mm	30 mm	30 mm	30 mm	30 mm	30 mm	30 mm	1 in / 25.4 mm	1 in / 25.4 mm	1 in / 25.4 mm	1 in / 25.4 mm	1 in / 25.4 mm	1 in / 25.4 mm
PARALLAX Setting	20 yds - ∞ / 18 m - ∞	20 yds - ∞ / 18 m - ∞	20 yds - ∞ / 18 m - ∞	20 yds - ∞ / 18 m - ∞	20 yds - ∞ / 18 m - ∞	20 yds - ∞ / 18 m - ∞	20 yds - ∞ / 18 m - ∞	15 yds - ∞ / 14 m - ∞	15 yds - ∞ / 14 m - ∞	100 yds / 91 m	100 yds / 91 m	10 yds - ∞ / 9 m - ∞	20 yds - ∞ / 18 m - ∞	100 yds / 91 m	100 yds / 91 m	20 yds - ∞ / 18 m - ∞	10 yds - ∞ / 9 m - ∞	100 yds / 91 m	100 yds / 91 m	100 yds / 91 m	100 yds / 91 m	100 yds / 91 m
ADJUSTMENT Value	0.1 mil	1/4 moa	1/8 moa	1/8 moa	1/8 moa	0.1 mil	1/4 moa	0.1 mil	0.1 mil	1/2 moa	1/2 moa	1/8 moa	1/4 moa	1/2 moa	1/2 moa	1/4 moa	1/4 moa	1/4 moa	1/4 moa	1/4 moa	1/4 moa	1/4 moa
WINDAGE Adjustment	20 mil	70 moa	70 moa	70 moa	70 moa	26 mil	80 moa	26 mil	26 mil	170 moa	170 moa	40 moa	50 moa	80 moa	120 moa	60 moa	50 moa	70 moa	70 moa	70 moa	70 moa	70 moa
ELEVATION Adjustment	31 mil	110 moa	110 moa	110 moa	110 moa	26 mill	80 moa	26 mil	26 mil	250 moa	250 moa	40 moa	50 moa	80 moa	120 moa	60 moa	50 moa	70 moa	70 moa	70 moa	70 moa	70 moa
MAXIMUM Caliber	UP TO .50 BMG	UP TO .50 BMG	UP TO .50 BMG	UP TO .50 BMG	UP TO .50 BMG	UP TO .338	UP TO .338	UP TO .338	UP TO .338	UP TO .338	UP TO .338	UP TO .500NE	UP TO .500NE	UP TO .500NE	UP TO .500NE	UP TO .500NE	UP TO .500NE	UP TO .500NE	UP TO .500NE	UP TO .500NE	UP TO .500NE	UP TO .500NE
LENGTH	13.77 in / 350 mm	13.77 in / 350 mm	14.05 in / 357 mm	14.05 in / 357 mm	14.05 in / 357 mm	15.67 in / 398 mm	15.67 in / 398 mm	13 in / 331 mm	13 in / 331 mm	10.5 in / 26.4 mm	10.5 in / 26.4 mm	14.1 in / 358 mm	13.7 in / 350 mm	9.64 in / 245 mm	9.64 in / 245 mm	12.7 in / 323 mm	14.3 in / 363 mm	12.26 in / 311.4 mm	12.26 in / 311.4 mm	12.26 in / 311.4 mm	12.26 in / 311.4 mm	11.26 in / 286 mm
TURRET TYPE	LOCKING Exposed	LOCKING Exposed	LOCKING Exposed	LOCKING Exposed	LOCKING Exposed	LOW-PROFILE Locking exposed	LOW-PROFILE Locking exposed	LOW-PROFILE Locking exposed	LOW-PROFILE Locking exposed	LOW-PROFILE Capped	LOW-PROFILE Capped	LOCKING Exposed	LOCKING Exposed	LOCKING Exposed	POP-UP LOCKING Exposed	CAPPED	CAPPED	CAPPED	CAPPED	CAPPED	CAPPED	CAPPED
WEIGHT	33.1 oz / 938.4 g	33.1 oz / 938.4 g	36.2 oz / 1026.3 g	36.2 oz / 1026.3 g	36.2 oz / 1026.3 g	33 oz / 935.5 g	33 oz / 935.5 g	30.8 oz / 873 g	30.8 oz / 873 g	18 oz / 510 g	18 oz / 510 g	29 oz / 459 g	24 oz / 680 g	17 oz / 482 g	16.2 oz / 459 g	25 oz / 708.7 g	16.2 oz / 459 g	14.2 oz / 402.5 g	14.2 oz / 402.5 g	14.2 oz / 402.5 g	14.2 oz / 402.5 g	14 oz / 397 g
BATTERY	CR2032	CR2032	CR2032	CR2032	CR2032	CR2032	CR2032	CR2032	CR2032	CR2032	CR2032	CR2032	CR2032	CR2032	CR2032	CR2032	•	-	15000	10000		
INCLUDES	SUNSHADE Battery	SUNSHADE Battery	SUNSHADE Battery	SUNSHADE Battery	SUNSHADE Battery	FLIP-UP COVERS Throw Lever Battery	FLIP-UP COVERS Throw Lever Battery	FLIP-UP COVERS Throw Lever Battery	FLIP-UP COVERS Throw Lever Battery	FLIP-UP COVERS Throw Lever Battery	FLIP-UP COVERS Throw Lever Battery	FLIP-UP COVERS Scope Rings Battery	FLIP-UP COVERS Scope Rings Battery	FLIP-UP COVERS Scope Rings Battery	FLIP-UP COVERS Scope Rings Battery	NEOPRENE COVER Scope Rings	NEOPRENE COVER Scope Rings	NEOPRENE COVER Scope Rings	NEOPRENE COVER Scope Rings	NEOPRENE COVER Scope Rings	NEOPRENE COVER Scope Rings	NEOPRENE COVER Scope Rings
RETICLE Calibration	MIL DASH	MOA DOT	MOA DOT	MOA DASH	MOA DASH	MIL DASH	MOA DASH	MIL DASH	MIL DASH	.223 – 55gr	-	MOA DASH	MOA DASH	.223 & .308	.223 – 55/62 gr	-	WHITETAIL CALIBERS	WHITETAIL CALIBERS	350 LEGEND	450 BUSHMASTER	WHITETAIL CALIBERS	-
RETICLE Illumination	RED / GREEN	RED / GREEN	RED / GREEN	RED / GREEN	RED / GREEN	RED	RED	RED	RED	RED	RED	RED / GREEN	RED / GREEN	RED / GREEN	RED / GREEN	RED		-		-		-
FOCAL PLANE	FIRST	SECOND	SECOND	SECOND	SECOND	FIRST	SECOND	FIRST	FIRST	SECOND	SECOND	SECOND	SECOND	SECOND	SECOND	SECOND	SECOND	SECOND	SECOND	SECOND	SECOND	SECOND
RETICLE	PRS	F-CLASS	F-CLASS	BENCHREST	F-CLASS	LR2	HDR2	LR2	MR2	CR1	HDR	MARKSMAN	MARKSMAN	DUAL CALIBER	AR-223	HUNTER DOT	VENISON HUNTER	VENISON HUNTER	VHR-350L	VHR-450BM	HUNTER BALLISTIC	HOG HUNTER

SIGHT # MARK

ULTRA SHOT R

RAM Series R-Spec Ultra Shot Sights demonstrate proven performance and reliability in close-quarter, low-light environments with advanced, coated glass; true 1x, parallax-corrected, wide-angle field of view; extended battery life; quick-detach mounting and Sightmark's lifetime warranty. Even better, the addition of an integrated class IIIA laser on specific models enhances accuracy when it matters most.



MAXIMUM CALIBER

FULL METAL CONSTRUCTION

RED OR GREEN RETICLES

QUICK DETACH MOUNT

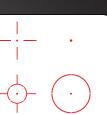
NEOPRENE COVER

LARGE OBJECTIVE FOR QUICK ACQUISITION









RETICLE: 4-PATTERN MOA 10 Brightness Settings Color: Model: SM26031

FICATION	OBJECTIVE LENS	AUTO ON/OFF	CONSTRUCTION	MOUNT TYPE	ADJUSTMENT VALUE	WIND/ELEV. ADJUSTMENT	DIMENSIONS	WEIGHT	BATTERY
1x	33 x 24 mm	No/ 1 hr Auto Off	Aluminum Alloy Aluminum Shield	Quick Detach	1 moa	120 moa / 120 moa	4.33 x 2.28 in 110 x 58 mm	10.7 oz 303 g	cr123A up to 2000hrs



INCLUDES INTEGRATED RED LASER





ULTRA SHO	T R-SPEC	DUAL SH	OT (WITH RED LA	SER)		
MAGNIFICATION	OBJECTIVE LENS	AUTO ON/OFF	CONSTRUCTION	MOUNT TYPE	ADJUSTMENT VALUE	WIND/I

MAGNIFICATION	OBJECTIVE LENS	AUTO ON/OFF	CONSTRUCTION	MOUNT TYPE	ADJUSTMENT VALUE	WIND/ELEV, ADJUSTMENT	DIMENSIONS	WEIGHT	BATTERY
1x	33 x 24 mm	No/ 1 hr Auto Off	Aluminum Alloy Aluminum Shield	Quick Detach	1 moa	120 moa / 120 moa	4.33 x 2.28 in 110 x 58 mm	10.8 oz 304 g	cr123A up to 2000hrs



UDES INTEGRATED GREEN LASER



•

RETICLE: 4-PATTERN MOA 10 BRIGHTNESS SETTINGS COLOR: MODEL: SM260336

ULTRA SHOT R-SPEC DUAL SHOT (WITH GREEN LASER)

ULTRA SHOT R-SPEC

AGNIFICATION	OBJECTIVE LENS	AUTO ON/OFF	CONSTRUCTION	MOUNT TYPE	ADJUSTMENT VALUE	WIND/ELEV, ADJUSTMENT	DIMENSIONS	WEIGHT	BATTERY
1x	33 x 24 mm	No/ 1 hr Auto Off	Aluminum Alloy Aluminum Shield		1 moa	120 moa / 120 moa	4.33 x 2.28 in 110 x 58 mm	10.8 oz 304 g	cr123A up to 2000hrs



25

ULTRA SHOT

Designed to be the perfect close quarters optic line for demanding LEOs, professional competitors, personal defense enthusiasts and weekend shooters, RAM Series Ultra Shot Reflex Sights promise rock-solid stability, long battery life and a crisp, wide-angle, parallax-corrected field of view.



FULL METAL

CONSTRUCTION

PARALLAX FREE RETICLE

RETRACTABLE SUN-SHADE ON M-SPEC MODELS

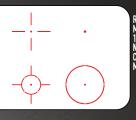
AUTO SHUT-OFF

NEOPRENE COVER

LARGE OBJECTIVE FOR QUICK ACQUISITION







ULTRA SHOT A-SPEC

AGNIFICATION	OBJECTIVE LENS	AUTO ON/OFF	CONSTRUCTION	MOUNT TYPE	ADJUSTMENT VALUE	WIND/ELEV, ADJUSTMENT	DIMENSIONS	WEIGHT	BATTERY
1x	33 x 24 mm	No/ 1 hr Auto Off	Aluminum Alloy Aluminum Shield	Quick Detach	1 moa	120 moa / 120 moa	4.33 x 2.28 in 110 x 58 mm	10.8 oz 306 g	cr123A up to 2000hrs









RETICLE: CIRCLE DOT CROSSHAIR MOA

16 BRIGHTNESS SETTINGS
NIGHT VISION COMPATIBLE
INTEGRATED SUNSHADE
COLOR:
MODEL: SM26034


ULTRA SHOT M-SPEC LQD

MAGNIFICATION	OBJECTIVE LENS	AUTO ON/OFF	CONSTRUCTION	MOUNT TYPE	ADJUSTMENT VALUE	WIND/ELEV. ADJUSTMENT	DIMENSIONS	WEIGHT	BATTERY
1x	33 x 24 mm	Motion Sensing/ 12hr Auto Off	Magnesium Alloy Aluminum Shield	Locking Quick Detach	1 moa	120 moa / 120 moa	4.01 x 2.32 in 102 x 59 mm	10.2 oz 289 g	cr123A up to 2000hrs









TMENT .UE	WIND/ELEV. ADJUSTMENT	DIMENSIONS	WEIGHT	BATTERY
10a	120 moa / 120 moa	4.01 x 2.32 in 102 x 59 mm	9.6 oz 272 g	cr123A up to 2000hrs



RETICLE: CIRCLE DOT CROSSHAIR

ULTRA SHOT M-SPEC FMS

GNIFICATION	OBJECTIVE LENS	AUTO ON/OFF	CONSTRUCTION	MOUNT TYPE	ADJUSTMENT VALUE	WIND/ELEV. ADJUSTMENT	DIMENSIONS	WEIGHT	BATTERY
1x	33 x 24 mm	Motion Sensing/ 12hr Auto Off	Magnesium Alloy Aluminum Shield	Fixed	1 moa	120 moa / 120 moa	4.01 x 2.32 in 102 x 59 mm	9.6 oz 272 g	cr123A up to 2000hrs

SIGHT # MARK

MINI SHOT

Mini Shot A-Specs take shooters to new heights. Excellent for quick-target acquisition and precision, Mini Shot A-Specs work comfortably with pistols, rifles and even shotguns. Whether you're practicing at the range or engaging in self-defense, Mini Shot A-Specs provide the reflexive accuracy that satisfies demanding professionals.

.375

CLICK ADJUSTMENTS

COMPACT FULL
METAL DESIGN

EASY ACCESS BATTERY

AMBIDEXTROUS DIGITAL SWITCHES

RUBBER COVER

M	INI SHOT FOOTE	PRINTS
M1	M2	M3
DOCTOR/ NOBLEX BURRIS	TRIJICON RMR	SHIELD RMS-C







RETICLE: 2 MOA DOT MOA 10 Brightness Settings Color: Model: 8M26045

MINI SHOT A-SPEC - M1 (DOCTOR/NOBLEX® FOOTPRINT)

NIFICATION	OBJECTIVE LENS	AUTO ON/OFF	CONSTRUCTION	MOUNT TYPE	ADJUSTMENT VALUE	WIND/ELEV. ADJUSTMENT	DIMENSIONS	WEIGHT W/O MOUNT	BATTERY
1x	22 x 17 mm	No / No	1 Piece Aluminum Alloy	Fixed	1 moa	110 moa / 110 moa	1.21 x 1.1 in 31 x 28 mm	1.2 oz 34 g	CR1632 up to 160hrs

INCLUDES LOW PF





RETICLE: 3 MOA DOT
MOA
AUTO BRIGHTNESS RETICLE
COLOR:
MODEL: \$4725049

MINI SHOT A-SPEC - M3 MICRO (SHIELD RMS-C® FOOTPRINT)

ΓΙΟΝ	OBJECTIVE LENS	AUTO ON/OFF	CONSTRUCTION	MOUNT TYPE	ADJUSTMENT VALUE	WIND/ELEV. ADJUSTMENT	DIMENSIONS	WEIGHT W/O MOUNT	BATTERY
	20 x 16 mm	Yes / Yes	1 Piece Aluminum Alloy	Fixed	1 moa	130 moa / 80 moa	1.6 x 0.89 in 40.8 x 22.8 mm	0.7 oz 20 g	CR2032 up to 100000hrs

MODE

SIGHT # MARK

MINI SHOT

Mini Shot M-Specs appeal to law enforcement officers and military personnel for their rapid target acquisition, huge battery life and supreme toughness. With red reticle illumination at 10 brightness levels, windage and elevation click adjustments and protective steel shield, this is the reflex optic professionals need for any challenging situation.



CLICK ADJUSTMENTS

COMPACT FULL METAL DESIGN

> EASY ACCESS BATTERY

AMBIDEXTROUS
DIGITAL SWITCHES

RUBBER COVER

M	INI SHOT FOOTF	PRINTS
M1	M2	M3
DOCTOR/ NOBLEX BURRIS	TRIJICON RMR	SHIELD RMS-









RETICLE: 3 MOA DOT MOA 10 BRIGHTNESS SETTINGS COLOR: MODEL: SM26043

MINI SHOT M-SPEC FMS - M1 (DOCTOR/NOBLEX® FOOTPRINT)

MAGNIFICATION	OBJECTIVE LENS	AUTO ON/OFF	CONSTRUCTION	MOUNT TYPE	ADJUSTMENT VALUE	WIND/ELEV. ADJUSTMENT	DIMENSIONS	WEIGHT W/O MOUNT	BATTERY
1x	21 x 15 mm	No/ 12 hr Auto Off	Aluminum Alloy Steel Shield	Fixed	1 moa	110 moa / 110 moa	1.24 x 1.05 in 31 x 27 mm	1.5 oz 42.5 g	CR1632 up to 30000hrs









RETICLE: 3 MOA DOT MOA 10 Brightness Settings Color: Model: SM26043-Lod

MINI SHOT M-SPEC LQD - M1 (DOCTOR/NOBLEX FOOTPRINT)

MAGNIFICATION	OBJECTIVE LENS	AUTO ON/OFF	CONSTRUCTION	MOUNT TYPE	ADJUSTMENT VALUE	WIND/ELEV, ADJUSTMENT	DIMENSIONS	WEIGHT W/O MOUNT	BATTERY
1x	21 x 15 mm	No/ 12 hr Auto Off	Aluminum Alloy Steel Shield	Locking Quick Detach	1 moa	110 moa / 110 moa	1.24 x 1.05 in 31 x 27 mm	1.5 oz 42.5 g	CR1632 up to 30000hrs

INCLUDES LOW PROFILE AND RISER MOUNTS (MOUNTS NOT PICTURED)





RETICLE: 3 MOA DOT MOA AUTO BRIGHTNESS SETTINGS COLOR: MODEL : SW/10049

MINI SHOT M-SPEC - M2 SOLAR (TRIJICON®, RMR® FOOTPRINT)

MAGNIFICATION	OBJECTIVE LENS	AUTO ON/OFF	CONSTRUCTION	MOUNT TYPE	ADJUSTMENT VALUE	WIND/ELEV. ADJUSTMENT	DIMENSIONS	WEIGHT W/O MOUNT	BATTERY
1x	21 x 15 mm	Always On / Dimming	Aluminum	Fixed	1 moa	160 moa / 110 moa	1.77 x 1.26 in 45 x 32 mm	2.5 71 g	CR1632 up to ?hrs

INCLUDES LOW PROFI





RETICLE: 3 MOA DOT
MOA
AUTO BRIGHTNESS SETTINGS
COLOR:
MODEL: 5M/26050

MINI SHOT M-SPEC - M3 MICRO SOLAR (SHIELD RMS-C® FOOTPRINT)

NIFICATION	OBJECTIVE LENS	AUTO ON/OFF	CONSTRUCTION	MOUNT TYPE	ADJUSTMENT VALUE	WIND/ELEV. ADJUSTMENT	DIMENSIONS	WEIGHT W/O MOUNT	BATTERY
1x	20 x 15 mm	Always On / Dimming	Aluminum	Fixed	1 moa	90 moa / 60 moa	1.6 x 1.1 in 41 x 28 mm	1.5 42.5 g	CR1632 up to ?hrs

SIGHT MARK

CORE SHOT

Red dot sights are designed to get you on target quickly and keep you there. In low-light environments, it can mean the difference between success and failure. Our red dot sights are built to handle your hard work, day after day, hour after hour, with unfailing reliability.



WIDE, LOW-PROFILE OBJECTIVE

LOW BATTERY INDICATION

FULL METAL CONSTRUCTION

IDEAL FOR PISTOL ARS & SHOTGUNS





RETICLE: 5 MOA DOT MOA 10 BRIGHTNESS SETTINGS NIGHT VISION COMPATIBLE COLOR: MODEL: \$M26017

CORE SHOT A-SPEC FMS

NIFICATION	OBJECTIVE LENS	AUTO ON/OFF	CONSTRUCTION	MOUNT TYPE	ADJUSTMENT VALUE	WIND/ELEV. ADJUSTMENT	DIMENSIONS	WEIGHT	BATTERY
1x	28 x 18 mm	No/ 1 hr Auto Off	Aluminum Alloy Aluminum Shield	Fixed	1 moa	100 moa / 100 moa	2.3 x 2.2 in 59 x 56 mm	4.4 oz 125 g	CR2032 up to 1400hrs







CORE SHOT A-SPEC LQD

MAGNIFICATION	LENS	AUTO ON/OFF	CONSTRUCTION	TYPE	VALUE	ADJUSTMENT	DIMENSIONS	WEIGHT	BATTERY
1x	28 x 18 mm	No/ 1 hr Auto Off	Aluminum Alloy Aluminum Shield	Locking Quick Detach	1 moa	100 moa / 100 moa	2.3 x 2.2 in 59 x 56 mm	4.9 oz 139 g	CR2032 up to 1400hrs

RUBBER COVER

SOLAR

Combining state-of-the-art solar cell technology with proven battery power, our brand new solar red dots feature a dual power system to keep you at the ready anytime, anywhere. Sightmark Solar Series optics also include our innovative Eclipse Light Management System, with auto dimming and brightening, for perfect reticle brightness in any environment.



COMPACT, ENCLOSED SIGHT DESIGNS

SOLAR PANEL FOR INFINITE DAYLIGHT USE

FULL METAL CONSTRUCTION







RETICLE: 2 MOA DOT
MOA
10 BRIGHTNESS SETTINGS
ECLIPSE LIGHT MANAGEMENT SYSTEM
COLOR.
MODEL: SM26030







RETICLE: 3 MOA DOT
MOA
10 BRIGHTNESS SETTINGS
ECLIPSE LIGHT MANAGEMENT SYSTEM
COLOR:

VOLTA SOLAR

GNIFICATION	OBJECTIVE LENS	AUTO ON/OFF	CONSTRUCTION	MOUNT TYPE	ADJUSTMENT VALUE	WIND/ELEV. ADJUSTMENT	DIMENSIONS	WEIGHT	BATTERY
1x	28 x 28 mm	No / No	Aluminum Alloy	Fixed	1/2 moa	160 moa / 120 moa	3.23 x 1.98 in 82 x 50 mm	7.3 oz 207 g	2x AAA up to 400000hrs

INCLUDES LOW PROFILE AND RISER MOUNTS



BIGHT GHARK

MTS MINI SOLAR 1X22

NIFICATION	OBJECTIVE LENS	AUTO ON/OFF	CONSTRUCTION	MOUNT TYPE	ADJUSTMENT VALUE	WIND/ELEV. ADJUSTMENT	DIMENSIONS	WEIGHT	BATTERY
1x	22 mm	No / No	Aluminum Alloy	Fixed	1 moa	160 moa / 120 moa	2.96 x 2.71 in 75 x 69 mm	5.5 oz 156 g	CR2032 up to 200000hrs



ECLIPSE LIGHT MANAGEMENT SYSTEM

Built for speed and reliability, our rubber-armored Wolverine red dot sights feature fixed-magnification, ultra-crisp fields of view and illuminated reticles. Reticle illumination is powered on a single AA battery (50,000 hrs on brightness level 6) and Wolverines are backed by our Sightmark Lifetime Warranty.



PROTECTED HAND **ADJUSTMENTS**

ALUMINUM BODY WITH RUBBER ARMOR

GREATLY EXTENDED BATTERY LIFE USES COMMON AA BATTERY



WOLVERINE 1X28 FSR

GNIFICATION	OBJECTIVE LENS	AUTO ON/OFF	CONSTRUCTION	MOUNT TYPE	ADJUSTMENT VALUE	WIND/ELEV. ADJUSTMENT	DIMENSIONS	WEIGHT	BATTERY
1x	28 mm	No / No	Aluminum with Rubber Shell	Fixed or LQD	1/2 moa	120 moa / 120 moa	4.4 x 2.6 in 113 x 65 mm	12.3 oz 349 g	1x AA up to 1 million hrs



RETICLE: 2 MOA DOT RETICLE: 2 MOA DOT MOA 10 BRIGHTNESS SETTINGS NIGHT VISION COMPATIBLE COLOR: — MODEL: SM24020



RETICLE: 2 MOA DOT



tern tern tern tern tern att

Charles des des des des des des des





10 BRIGHTNESS SETTINGS NIGHT VISION COMPATIBLE COLOR:



WOLVERINE 1X23 CSR

1x 23 mm No / No Aluminum with Rubber Shell LOD 1 moa 120 moa / 120 moa 3.4 x 2.4 in 10.3 oz 1x AA 87 x 61 mm 292 g up to 1 million hrs	MAGNIFICATION	LENS	AUTO ON/OFF	CONSTRUCTION	TYPE	VALUE	ADJUSTMENT	DIMENSIONS	WEIGHT	BATTERY
		23 mm	No / No			1 moa	120 moa / 120 moa			

The MTS 1x30 is a 2 MOA red dot sight, ideal for use on AR-style rifles, features a clamp mount, reducing bulk and creating a streamlined design. A compact aluminum alloy housing keeps the MTS 1"(2.54cm) shorter than the competition and provides long lasting durability.







MOA

11 BRIGHTNESS SETTINGS
NIGHT VISION COMPATIBLE
COLOR:

MTS 1X30

MAGNIFICATION	OBJECTIVE LENS	AUTO ON/OFF	CONSTRUCTION	MOUNT TYPE	ADJUSTMENT VALUE	WIND/ELEV. ADJUSTMENT	DIMENSIONS	WEIGHT	BATTERY
1x	30 mm	No / No	Aluminum Alloy	Fixed	1 moa	110 moa / 110 moa	4.4 x 2.9 in 111 x 73 mm	9.8 oz 278 g	CR2032 up to 15000hrs



SIGHTS COMPARISON



				No.			9		9	9		S		-		100		SAL	-	100	
SERIES	ULTRA SHOT R-SPEC	ULTRA SHOT R-SPEC	ULTRA SHOT R-SPEC	ULTRA SHOT A-SPEC	ULTRA SHOT M-SPEC LQD	ULTRA SHOT M-SPEC FMS	MINI SHOT A-SPEC M1	MINI SHOT A-SPEC M3	MINI SHOT M-SPEC M1	MINI SHOT M-SPEC M1 LQD	MINI SHOT M-SPEC M2	MINI SHOT M-SPEC M3	CORE SHOT A-SPEC FMS	CORE SHOT A-SPEC LQD	VOLTA SOLAR	MTS MINI SOLAR	WOLVERINE	WOLVERINE	WOLVERINE	WOLVERINE	MTS
MODEL#	SM26031	SM26033R	SM26033G	SM26032	SM26034	SM26035	SM26045	SM26049	SM26043	SM26043-LQD	SM26048	SM26050	SM26017	SM26018	SM26030	SM26041	SM26020	SM26020-LQD	SM26021	SM26021-LQD	SM26040
MAGNIFICATION	1X	1X	1X	1X	1)	1X	1X	1X	1X	1X	1X	1X	1X	1X	1X	1X	1X	1X	1X	1X	1)
OBJECTIVE APERTURE	33 X 24 mm	33 X 24 mm	33 X 24 mm	33 X 24 mm	33 X 24 mm	33 X 24 mm	22 X 17 mm	20 X 16 mm	21 X 15 mm	21 X 15 mm	21 X 15 mm	20 X 15 mm	28 X 18 mm	28 X 18 mm	28 x 28 mm	22 mm	28 mm	28 mm	23 mm	23 mm	30 mm
EYE RELIEF	UNLIMITED	UNLIMITED	UNLIMITED	UNLIMITED	UNLIMITED	UNLIMITED	UNLIMITED	UNLIMITED	UNLIMITED	UNLIMITED	UNLIMITED	UNLIMITED	UNLIMITED	UNLIMITED	UNLIMITED	UNLIMITED	UNLIMITED	UNLIMITED	UNLIMITED	UNLIMITED	UNLIMITED
PARALLAX	PARALLAX-FREE Dual-glass system	PARALLAX-FREE Dual-glass system	PARALLAX-FREE Dual-glass system	PARALLAX-FREE Dual-glass system	PARALLAX-FREE Dual-glass system	PARALLAX-FREE Dual-glass system	PARALLAX-FREE Dual-glass system	PARALLAX-FREE Dual-glass system	PARALLAX-FREE Dual-glass system	PARALLAX-FREE Dual-glass system	PARALLAX-FREE Dual-glass system	PARALLAX-FREE Dual-glass system	PARALLAX-FREE DUAL-GLASS SYSTEM	PARALLAX-FREE Dual-glass system	PARALLAX-FREE	PARALLAX-FREE	PARALLAX-FREE Dual-glass system				
ADJUSTMENT Value	1 moa	1 moa	1 moa	1 moa	1 moa	1 moa	1 moa	1 moa	1 moa	1 moa	1 moa	1 moa	1 moa	1 moa	1/2 moa	1 moa	1/2 moa	1/2 moa	1/2 moa	1/2 moa	1 moa
WINDAGE Adjustment	120 moa	120 moa	120 moa	120 moa	120 moa	120 moa	110 moa	130 moa	110 moa	110 moa	160 moa	90 moa	100 moa	100 moa	120 moa	120 moa	120 moa	120 moa	120 moa	120 moa	110 moa
ELEVATION Adjustment	120 moa	120 moa	120 moa	120 moa	120 moa	120 moa	110 moa	80 moa	110 moa	110 moa	110 moa	60 moa	100 moa	100 moa	160 moa	160 moa	120 moa	120 moa	120 moa	120 moa	110 moa
MAXIMUM Caliber	UP TO .50 BMG	UP TO .50 BMG	UP TO .50 BMG	UP TO .50 BMG	UP TO .50 BMG	UP TO .50 BMG	UP TO .375 H&H	UP TO .375 H&H	UP TO .308	UP TO .308	UP TO .308	UP TO .308	UP TO .50 CAL	UP TO .50 CAL	UP TO .338 WIN MAG	UP TO .338 WIN MAG	UP TO .375 H&H	UP TO .338 WIN MAG			
LENGTH	4.33 in / 110 mm	4.33 in / 110 mm	4.33 in / 110 mm	4.33 in / 110 mm	4.01 in / 102 mm	4.01 in / 102 mm	1.21 in / 31 mm	1.6 in / 40.8 mm	1.24 in / 31.5 mm	1.24 in / 31.5 mm	1.77 in / 45.5 mm	1.6 in / 41 mm	2.3 in / 59 mm	2.3 in / 59 mm	3.23 in / 82 mm	2.96 in / 75 mm	4.4 in / 113 mm	4.4 in / 113 mm	3.4 in / 87 mm	3.4 in / 87 mm	4.4 in / 111 mm
WEIGHT	10.7 oz / 303 g	10.8 oz / 304 g	10.8 oz / 304 g	10.8 oz / 306 g	10.2 oz / 289 g	9.6 oz / 272 g	1.2 oz / 34 g	1.6 oz / 46 g	1.5 oz / 42.5 g	1.5 oz / 42.5 g	2.5 oz / 71 g	1.5 oz / 42.5 g	4.4 oz / 125 g	4.9 oz / 139 g	7.3 oz / 207 g	5.5 oz / 156 g	12.3 oz / 349 g	12.3 oz / 349 g	10.3 oz / 292 g	10.3 oz / 292 g	9.8 oz / 278 g
BATTERY	CR123A	CR123A	CR123A	CR123A	CR123A	CR123A	CR1632	CR2032	CR1632	CR1632	CR1632 / SOLAR	CR1632 / SOLAR	CR1632	CR1632	2x AAA / SOLAR	CR2032 / SOLAR	AA	AA	AA	AA	CR2032
BATTERY LIFE	200 - 2,000 hrs	200 - 2,000 hrs	200 - 2,000 hrs	200 - 2,000 hrs	200 - 2,000 hrs	200 - 2,000 hrs	15 - 160 hrs	500 - 100,000 hrs	300 - 30,000 hrs	300 - 30,000 hrs	? hrs / Infinite	? hrs / Infinite	20 - 1,400 hrs	20 -1,400 hrs	up to 400,000 hrs / Infinite	up to 200,000 hrs / Infinite	900 - 1,000,000 hrs	100 - 15,000 hrs			
SWITCH TYPE	DIGITAL	DIGITAL	DIGITAL	DIGITAL	DIGITAL	DIGITAL	DIGITAL	DIGITAL	DIGITAL	DIGITAL	DIGITAL	DIGITAL	DIGITAL	DIGITAL	DIGITAL	DIGITAL	DIGITAL	DIGITAL	DIGITAL	DIGITAL	DIGITAL
MOUNT TYPE	PICATINNY, Quick-detach	PICATINNY, Quick-detach	PICATINNY, Quick-detach	PICATINNY, QUICK-DETACH	PICATINNY, LOCKING QUICK-DETACH	PICATINNY, Fixed	PICATINNY, FIXED Low-profile & Riser	PICATINNY, Fixed	PICATINNY, FIXED Low-profile & Riser	PICATINNY, LOCKING QD Low-profile & Riser	PICATINNY, FIXED Low-profile & Riser	PICATINNY, FIXED Low-profile & Riser	PICATINNY, Fixed	PICATINNY, LOCKING QUICK-DETACH	PICATINNY, FIXED Low-profile & Riser	PICATINNY, FIXED Low-profile & Riser	PICATINNY, Fixed	PICATINNY, LOCKING Quick-Detach	PICATINNY, Fixed	PICATINNY, LOCKING QUICK-DETACH	PICATINNY, Fixed
INCLUDES	NEOPRENE COVER Adjustment tool Battery	NEOPRENE COVER Adjustment tool Battery Red Laser	NEOPRENE COVER Adjustment tool Battery Green Laser	NEOPRENE COVER Adjustment tool Battery	NEOPRENE COVER Adjustment Tool Battery	NEOPRENE COVER Adjustment tool Battery	RUBBER COVER Low profile mount ar riser mount Battery	RUBBER COVER Low profile mount Battery	RUBBER COVER Low profile mount ar riser mount Battery	RUBBER COVER Low Profile Lod Mount Ar Riser Lod Mount Battery	RUBBER COVER Low profile mount ar riser mount Battery	RUBBER COVER Low profile mount ar riser mount Battery	RUBBER COVER Adjustment tool Battery	RUBBER COVER Adjustment tool Battery	RUBBER COVER Low profile mount ar riser mount	FLIP-UP LENS COVERS Low profile mount ar riser mount	RUBBER LENS COVERS BATTERY	RUBBER LENS COVERS Battery	RUBBER LENS COVERS BATTERY	RUBBER LENS COVERS BATTERY	FLIP-UP LENS COVERS Battery
RETICLE Calibration	N/A	N/A	N/A	N/A	N/A	N/A	N/A	N/A	N/A	N/A	N/A	N/A	N/A	N/A	N/A	N/A	N/A	N/A	N/A	N/A	N/A
RETICLE Illumination	RED/GREEN	RED/GREEN	RED/GREEN	RED	RED	RED	RED	RED	RED	RED	RED	RED	RED	RED	RED	RED	RED	RED	RED	RED	RED
RETICLE	4 PATTERN	4 PATTERN	4 PATTERN	4 PATTERN	CIRCLE DOT CROSSHAIR	CIRCLE DOT CROSSHAIR	2 MOA DOT	3 MOA DOT	3 MOA DOT	3 MOA DOT	3 MOA DOT	3 MOA DOT	5 MOA DOT	5 MOA DOT	2 MOA DOT	2 MOA DOT	2 MOA DOT	2 MOA DOT	4 MOA DOT	4 MOA DOT	2 MOA DOT
38 FOOTPRINT	N/A	N/A	N/A	N/A	N/A	N/A	M1 -DOCTOR / NOBLEX	M3 -SHIELD RMS-C	M1 -DOCTOR / NOBLEX	M1 -DOCTOR / NOBLEX	M2 -TRIJICON / RMR	M3 -SHIELD RMS-C	N/A	N/A	N/A	N/A	N/A	N/A	N/A	N/A	N/A 39



MATT BANES

Matt Banes is a lifelong hunter, military veteran, SWAT officer, business entrepreneur and all-around outdoorsman extraordinaire. When he speaks on matters of hunting, shooting and wildlife conservation, everyone with a shred of wisdom takes heed.

Born into the hunting world, Matt would use pellet rifles to shoot water snakes behind his childhood home in rural Texas. In his teens, he used pistols, rifles and shotguns to harvest game from the nearby woodlands. He didn't know it then, but he was unconsciously absorbing data about angles, windage, elevation and holdovers.

He carried that knowledge into his United States Coast Guard career, collecting long guns and pistols while he toured the Texas Coast with his teammates. Matt hunted ducks, hogs, deer, rabbit and squirrels throughout America's southeastern swamplands, once eliminating 48 feral pigs in one night! According to Matt, he's eradicated feral pigs with trained dogs, from horseback, on boats and even helicopters!

Currently an advanced firearms and tactical instructor, Matt coordinates veteran and law enforcement hunts, develops products for Sightmark and provides subject matter expertise on all facets of the outdoors industry. Concerning the future, Matt expects people to flee urban areas and reconnect with their hunting roots.

He expects new and veteran hunters to carry on the legacy that he's spent so many years living and advocating. For shooters of all ages and skill levels, Matt is confident Sightmark can help you Make Your Mark.



MAGNIFIER

Designed for use with red dot sights, Sightmark 3x, 5x and 7x magnifiers employ Picatinny rail compatible flip-to-side mounts for rapid transitions between CQB and mid-range engagements.



ADJUSTABLE ALIGNMENT

FULLY MULTICOATED ABSOLUTE CO-WITNESS

LOCKING FLIP-TO-SIDE







FLIP-TO-SIDE LQD MOUNT Model: SM19063

FLIP-TO-SIDE LQD MOUNT Model: SM19064

T-3 TACTICAL MAGNIFIER

MAGNIFICATION X OBJECTIVE LENS	TUBE DIAMETER	EYE RELIEF	FIELD OF VIEW @100 YDS/M	EXIT PUPIL DIAMETER	MOUNT TYPE	ALIGNMENT ADJUSTMENT	DIMENSIONS	WEIGHT	FLIP-TO- SIDE
3 x 23 mm	30 mm	2.25 in 57 mm	43.3 ft 14.4 m	7.6 mm	Locking Quick Detach	External	4 x 1.67 in 103 x 42.5 mm	10.6 oz 300.5 g	Yes



SIGHT MARK

LATITUDE

Whether you're glassing mule deer in Wyoming or spotting for someone at the range, Latitude spotting scopes feature powerful magnification ranges and crisp fields of view, perfect for reading mirage, making wind calls and identifying extreme-distance impacts. The Latitude Tactical model includes a first-focal-plane mil-dash reticle with dedicated focus.

PICATINNY ACCESSORY RAILS

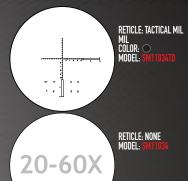
COMPACT, FOLDED LIGHT PATH DESIGN

TOP OR BOTTOM TRIPOD ATTACHMENTS

RUBBAR ARMOR

INCLUDES: CASE LENS COVERS ACCESSORY RAILS







LATITUDE 20-60X80 XD

MAGNIFICATION CLOSE FOCUS X OBJECTIVE LENS DISTANCE

20-60 x 80 mm

MAGNIFICATION X OBJECTIVE LENS	CLOSE FOCUS DISTANCE	EYE RELIEF	FIELD OF VIEW @1000 YDS/M	EXIT PUPIL DIAMETER	OPTICAL TYPE	TWILIGHT INDEX	DIMENSIONS	WEIGHT	RESOLUTION
15-45 x 60 mm	27 ft 8 m	1.06 - 1.02 in 27 - 26 mm	177 - 60 ft 59 - 20 m	4.2 – 1.3 mm	Mirror Dielectric	30 - 52	11 x 5.75 in 279 x 145 mm	45.7 oz 1295 g	2.8"







Whether you're spotting for a friend or glassing for wildlife across an expansive draw on the hunt of a lifetime, Solitude spotting scopes boast pristine clarity, robust magnification ranges, oversized objective lenses and a porro prism optical system.

STRAIGHT EYE-PIECE DESIGN

PORRO PRISM OPTICAL SYSTEM

OPTIONAL INTEGRATED SUNSHADE

BUILT-IN TRIPOD ADAPTER

RETICLE: NONE Model: SM11032 20-60X

SOLITUDE 20-60X80 SE

MAGNIFICATION X OBJECTIVE LENS	CLOSE FOCUS DISTANCE	EYE RELIEF	FIELD OF VIEW @1000 YDS/M	EXIT PUPIL DIAMETER	OPTICAL TYPE	TWILIGHT INDEX	DIMENSIONS	WEIGHT	RESOLUTION
20-60 x 80 mm	20 ft 6.1 m	0.63 - 0.55 in 16 - 14 mm	94.3 - 47.1 ft 31.4 - 15.7 m	4 - 1.3 mm	Porro Prism	40 - 69.3	17.7 x 4.7 in 450 x 119.4 mm	50.5 oz 1431.6 g	2.3"



20-60X

SOLITUDE 20-60X60 SE

MAGNIFICATION X OBJECTIVE LENS	CLOSE FOCUS DISTANCE	EYE RELIEF	FIELD OF VIEW @1000 YDS/M	EXIT PUPIL DIAMETER	OPTICAL TYPE	TWILIGHT INDEX	DIMENSIONS	WEIGHT	RESOLUTION
20-60 x 60 mm	14 ft 4.26 m	0.6 - 0.55 in 15.2 - 14 mm	107.4 - 52.5 ft 35.8 - 17.5 m	3 – 1 mm	Porro Prism	34.6 - 60	13.9 x 4.7 in 353 x 119.4 mm	36.6 oz 1037.6 g	2.7"



11-33X

SOLITUDE 11-33X50 SE

MAGNIFICATION X OBJECTIVE LENS	CLOSE FOCUS DISTANCE	EYE RELIEF	FIELD OF VIEW @1000 YDS/M	EXIT PUPIL DIAMETER	OPTICAL TYPE	TWILIGHT INDEX	DIMENSIONS	WEIGHT	RESOLUTION
11 - 33 x 50 mm	7.5 ft 2.3 m	0.56 - 0.47 in 15 - 11.9 mm	157.2 - 77.1 ft 52.4 - 25.7 m	4.5 – 1.5 mm	Porro Prism	23.4 - 40.6	11.2 x 4.7 in 284.5 x 119.4 mm	22.5 oz 637.8 g	2.3"

SOLITUDE XD

Whether you're surveying wildlife, hunting whitetail or taking in your favorite sports team from the stands, the durable magnesium alloy, rubber-armored housing and extra-low dispersion glass found on Solitude XDs bring your outdoor views into crystal-clear focus.

MAGNESIUM ALLOY HOUSING WITH RUBBER ARMOR

FULLY MULTI-COATED OPTICS

PHASE CORRECTIVE PRISM COATINGS

EXTRA LOW DISPERSION XD GLASS



SOLITUDE 10X42 XD

MAGNIFICATION	CLOSE FOCUS	EYE	FIELD OF VIEW	EXIT PUPIL	OPTICAL	TWILIGHT	DIMENSIONS
X OBJECTIVE LENS	DISTANCE	RELIEF	@1000 YDS/M	DIAMETER	TYPE	INDEX	
10 x 42 mm	6.6 ft 2 m	0.6 in 15 mm	340 ft 113 m	4.27 mm	BAK-4 Roof Prisms	20.2	6.7 x 2 in 170 x 51 mm



10X

8X

RETICLE: NONE Model: SM12103



WEIGHT RESOLUTION

RETICLE: NONE Model: SM12102

SOLITUDE 8X42 XD

							Marie Contract		
MAGNIFICATION X OBJECTIVE LENS	CLOSE FOCUS DISTANCE	EYE RELIEF	FIELD OF VIEW @1000 YDS/M	EXIT PUPIL DIAMETER	OPTICAL TYPE	TWILIGHT INDEX	DIMENSIONS	WEIGHT	RESOLUTION
8 x 42 mm	6.6 ft 2 m	0.65 in 16.6 mm	426 ft 142 m	5.2 mm	BAK-4 Roof Prisms	17.8	6.7 x 2 in 170 x 51 mm	26.7 oz 757 g	4"



RETICLE: NONE Model: SM12101

SOLITUDE 7X36 XD

MAGNIFICATION X OBJECTIVE LENS	CLOSE FOCUS DISTANCE	EYE RELIEF	FIELD OF VIEW @1000 YDS/M	EXIT PUPIL DIAMETER	OPTICAL TYPE	TWILIGHT INDEX	DIMENSIONS	WEIGHT	RESOLUTION
7 x 36 mm	5.9 ft 1.8 m	0.67 in 16.8 mm	477 ft 159 m	5.1 mm	BAK-4 Roof Prisms	15.8	5.9 x 2 in 149.8 x 50.8 mm	23.7 oz 672 g	4.3"

SOLITUDE

Out in the field you need optics you can depend on. Our binoculars offer wide, sharp fields of view, practical magnification options and a long-lasting aluminum housing with rubber-armor coating, getting you closer to the action season after season.

ALUMINUM HOUSING

COMPACT AND PORTABLE

RUBBER ARMOR

CASE LENS COVERS NECK STRAP



12X

10X

SOLITUDE 12X50

MAGNIFICATION OBJECTIVE LENS	CLOSE FOCUS DISTANCE	EYE RELIEF	FIELD OF VIEW @1000 YDS/M	EXIT PUPIL DIAMETER	OPTICAL TYPE	TWILIGHT INDEX	DIMENSIONS	WEIGHT	RESOLUTION
12 x 50 mm	13.1 ft 4 m	0.72 in 18.2 mm	241 ft 80 m	4.1 mm	BAK-4 Roof Prisms	21.47	6.5 x 2.3 in 165 x 58 mm	31.7 oz 898.6 g	4.2"





MAGNIFICATION OBJECTIVE LENS	CLOSE FOCUS DISTANCE	EYE RELIEF	FIELD OF VIEW @1000 YDS/M	EXIT PUPIL DIAMETER	OPTICAL TYPE	TWILIGHT INDEX	DIMENSIONS	WEIGHT	RESOLUTION
10 x 42 mm	13.1 ft 4 m	0.72 in 18.2 mm	304 ft 101 m	4.2 mm	BAK-4 Roof Prisms	20.42	5.9 x 2 in 150 x 51 mm	26.7 oz 757 g	5.33"



RETICLE: NONE MODEL: SM12002

RETICLE: NONE Model: SM12003

SOLITUDE 8X42

MAGNIFICATION OBJECTIVE LENS	CLOSE FOCUS DISTANCE	EYE RELIEF	FIELD OF VIEW @1000 YDS/M	EXIT PUPIL DIAMETER	OPTICAL TYPE	TWILIGHT INDEX	DIMENSIONS	WEIGHT	RESOLUTION
8 x 42 mm	13.1 ft 4 m	0.78 in 19.8 mm	341 ft 103.9 m	4.1 mm	BAK-4 Roof Prisms	18.24	5.9 x 2 in 150 x 51 mm	26.7 oz 757 g	5.33"



RETICLE: NON Model: SM12

8X

SOLITUDE 8X32

AGNIFICATION BJECTIVE LENS	CLOSE FOCUS DISTANCE	EYE RELIEF	FIELD OF VIEW @1000 YDS/M	EXIT PUPIL DIAMETER	OPTICAL TYPE	TWILIGHT INDEX	DIMENSIONS	WEIGHT	RESOLUTION
8 x 32 mm	6.5 ft 2 m	0.58 in 14.7 mm	426 ft 142 m	4.1 mm	BAK-4 Roof Prisms	16.19	4.3 x 1.8 in 110 x 45 mm	23.5 oz 666 g	5.7"

LO PRO

Sightmark weapon-mounted laser/light systems shed disorienting light and enhance accuracy in low-light environments while long battery life and our lifetime warranty ensure the kind of reliability you demand.

LOW PROFILE DESIGN

WINDAGE/ELEVATION LASER ADJUSTMENTS

AMBIDEXTROUS OPERATION

PRESSURE PAD







PROFILE: LOW
INCLUDES: LASER, LIGHT AND IR ILLUMINATOR
LASER COLOR:
MODEL - SMATSHIR

LOPRO COMBO

LASER TYPE	LASER RANGE	FLASH LIGHT TYPE	IR ILLUMINATOR TYPE	MOUNT TYPE	ADJUSTMENT VALUE	WIND/ELEV. ADJUSTMENT	DIMENSIONS	WEIGHT	BATTERY
Green 520 Nm	up to 600 yds up to 550 m	White LED 300 Lumens	810 Nm LED 1800 mW	Fixed	1 moa	200 moa / 200 moa	4.49 x 1.53 in 114 x 38.9 mm	13.2 oz 374 g	cr123a up to 18 hrs









LOPRO MINI COMBO

LASER TYPE	LASER RANGE	FLASH LIGHT TYPE	IR ILLUMINATOR TYPE	MOUNT TYPE	ADJUSTMENT VALUE	WIND/ELEV. ADJUSTMENT	DIMENSIONS	WEIGHT	BATTERY
Green 520 Nm	up to 600 yds up to 550 m	White LED 300 Lumens		Fixed	1 moa	200 moa / 200 moa	3.5 X 1.4 in 88 X 36 mm	7 oz 198.4 g	cr123A up to 18hrs









PROFILE: LOW
INCLUDES: LASER
LASER COLOR:

LOPRO MINI

ASER YPE	LASER RANGE	FLASH LIGHT TYPE	IR ILLUMINATOR TYPE	MOUNT TYPE	ADJUSTMENT VALUE	WIND/ELEV. ADJUSTMENT	DIMENSIONS	WEIGHT	BATTERY
ireen 20 Nm	up to 600 yds up to 550 m			Fixed	1 moa	200 moa / 200 moa	2.6 X 1.4 in 66 X 36 mm	6.7 oz 190 g	cr123A up to 18hrs

ACCUDOT

Accudot Boresights do much more than help you get on target quickly with in-chamber, laser precision. Accudot Boresights eliminate battery changes with the use of an internal, rechargeable battery. Save more on batteries and ammo than you'll ever spend on an Accudot!

AUTO-ACTIVATION

RECHARGEABLE

8 POINT PRECISION CALIBRATION

BRASS CONSTRUCTION





.223, .5.56 NATO MODEL: SM39050

.243, .308, 7.62X51 Model: \$M39061



ACCUDOT RIFLE BORESIGHTS

LASER TYPE	LASER RANGE	LASER WAVELENGTH	DOT SIZE @ 100 YDS/M	BORESIGHT TYPE	MATERIAL	AUTO-ACTIVATED	OPERATION	BATTERY TYPE	BATTERY LIFE
Red 632 - 650 Nm	up to 100 yds up to 91.4 m	<5 mW	2 in 50.8 mm	In-Chamber	Brass	Yes	Auto-Activation	Internal Rechargeable	up to 1 hr







ACCUDOT PISTOL BORESIGHTS

LASER TYPE	Laser Range	LASER WAVELENGTH	DOT SIZE @ 100 YDS/M	BORESIGHT TYPE	MATERIAL	AUTO-ACTIVATED	OPERATION	BATTERY TYPE	BATTERY LIFE
Red 632 - 650 Nm	up to 100 yds up to 91.4 m	<5 mW	2 in 50.8 mm	In-Chamber	Brass	Yes	Auto-Activation	Internal Rechargeable	up to 1 hr





ACCUDOT SHOTGUN BORESIGHTS

TYPE	RANGE	LASER WAVELENGTH	@ 100 YDS/M	TYPE	MATERIAL	AUTO-ACTIVATED	OPERATION	TYPE TYPE	LIFE LIFE
Red 12 - 650 Nm	up to 100 yds up to 91.4 m	<5 mW	2 in 50.8 mm	In-Chamber	Brass	Yes	Auto-Activation	Internal Rechargeable	up to 1 hr

BORESIGH

Sighting-in a new scope or double-checking zero on your favorite rifles, handguns and crossbows? Sightmark boresights are the first, best name in boresighting tools. From universal barrel-mounted to caliber-specific in-chamber products, our boresights are designed to get you on target quickly without wasting ammo.

8 POINT PRECISION CALIBRATION

CONSTRUCTION

CARRYING CASE





RIFLE BORESIGHTS

PISTOL BORESIGHTS

BORESIGHT TYPE

LASER TYPE	LASER RANGE	DOT SIZE @ 100 YDS/M	BORESIGHT TYPE	MATERIAL	AUTO-ACTIVATED	OPERATION	BATTERY TYPE	BATTERY LIFE
Red 632 - 650 Nm	up to 100 yds up to 91.4 m	2 in 50.8 mm	In-Chamber	Brass	No	Batteries Inserted	2x AG5	up to 1 hr





SIGHTING TOOL

SPECIALTY BORESIGHTS

LASER TYPE	Laser Range	DOT SIZE @ 100 YDS/M	BORESIGHT TYPE	MATERIAL	AUTO-ACTIVATED	OPERATION	BATTERY TYPE	BATTERY LIFE
Red or Green	up to 100 yds up to 91.4 m	2 in 50.8 mm	In-Chamber	Brass	No	Batteries Inserted or Push Button	Varies	up to 1 hr



UNIVERSAL BORESIGHTS

LASER	LASER	DOT SIZE	BORESIGHT				BATTERY	BATTERY
TYPE	RANGE	@ 100 YDS/M	TYPE	MATERIAL	AUTO-ACTIVATED	OPERATION	TYPE	LIFE
Red or Green	up to 100 yds up to 91.4 m	2 in 50.8 mm	In-Chamber	Brass	No	Push Button	2x AG5	up to 1 hr



SIGHT # MARK

ACCESSORY

At Sightmark, "Make Your Mark" means more than optics and point of impact. We offer an array of accessories, from scope rings and covers to data books, all to enhance your shooting and overall outdoor experiences.

HOW LOPICK		
OBJECTIVE SIZE	TRADITIONAL GUN	SEMI-AUTO MSR
20-25MM	LOW	EXTRA HIGH
26-30MM	LOW	EXTRA HIGH
31-35MM	LOW	EXTRA HIGH
36-40MM	LOW - MEDIUM	EXTRA HIGH
41-45MM	MEDIUM	EXTRA HIGH
46-50MM	MEDIUM - HIGH	EXTRA HIGH
51-55MM	HIGH	EXTRA HIGH
56-60MM	HIGH - EXTRA HIGH	EXTRA HIGH

A PERSONAL PROPERTY OF

ARRAKAKAAAAAKAAAAAAAA

RING SIZE: 30 MM Model: SM19044

RING SIZE: 34 MM Model: SM19045



BUBBLE LEVEL RINGS

RING DIAMETER	BUBBLE LEVEL	SINGLE BOLT MOUNTING	TORQUE SPEC RINGS	MATERIAL
30 mm or 34mm	Yes	Yes	10 - 12 in-lb 1.1 - 1.4 N.m	Aluminum

HEIGHT: LOW Model: SM3400

HEIGHT: MEDIUM Model: SM34006

HEIGHT: HIGH Model: SM340

HEIGHT: EXTRA HIGH Model: SM34008



	I A C. I	ICAL	KIL
	.,,,,		

RING	ring	TORQUE SPEC	TORQUE SPEC	MATERIAL
DIAMETER	Height	HEX	RINGS	
30 mm	Low, Med, High	120 - 140 in-lb	19 - 22 in-lb	6061-T6
& 1 in	Extra High	13.5 - 15.8 N.m	2.1 - 2.5 N.m	Aluminum

MOUNT: PICATINNY FIXED MODEL: SM28004



QUICK DETACH MINI BATTERY PACK

WORKS	MOUNT	CAPACITY	BATTERY	OUTPUT
WITH	TYPE		TYPE	CONNECTION
Wraith HD and	Tool Less	6,000 mAh	Rechargeable	Universal USB
Wraith 4K models	Picatinny QD		Lithium-Polymer	Type A

MOUNT: PICATINNY QD Model: SM28003



QUICK DETACH BATTERY PACK

WORKS	MOUNT	CAPACITY	BATTERY	OUTPUT
WITH	TYPE		TYPE	CONNECTION
Wraith HD and	Tool Less	10,000 mAh	Rechargeable	Universal USB
Wraith 4K models	Picatinny QD		Lithium-Polymer	Type A

SLOPE: NONE Model: SM340

FIXED CANTILEVER MOUNTS

RING DIAMETER	CENTERLINE HEIGHT	TORQUE SPEC HEX	TORQUE SPEC RINGS	MATERIAL
30 mm	1.5 in	40 -50 in-lb	22 - 25 in-lb	6061-T6
& 1 in	38.1 mm	4.5 - 5.6 N.m	3.4 - 3.8 N.m	Aluminum



SLOPE: NONE Model: SM340

RING DIAMETER	CENTERLINE HEIGHT	TORQUE SPEC HEX	TORQUE SPEC RINGS	MATERIAL
30 mm	1.5 in	40 -50 in-lb	22 - 25 in-lb	6061-T6
& 1 in	38.1 mm	4.5 - 5.6 N.m	3.4 - 3.8 N.m	Aluminum



SLOPE: NONE Model: SM340

FIXED CANTILEVER MOUNTS

RING DIAMETER	CENTERLINE HEIGHT	TORQUE SPEC HEX	TORQUE SPEC RINGS	MATERIAL
34 mm	1.5 in 38.1 mm	40 -50 in-lb 4.5 - 5.6 N.m	22 - 25 in-lb 3.4 - 3.8 N.m	6061-T6 Aluminum



SLOPE: NONE Model: SM340

LQD CANTILEVER MOUNTS

RING	CENTERLINE	TORQUE SPEC	TORQUE SPEC	MATERIAL
DIAMETER	HEIGHT	HEX	RINGS	
34 mm	1.5 in	40 -50 in-lb	22 - 25 in-lb	6061-T6
	38.1 mm	4.5 - 5.6 N.m	3.4 - 3.8 N.m	Aluminum

SIGHT MARK®

www.sightmark.com

North and South America 2201 Heritage Parkway Mansfield, TX 76063 817.225.0310 sales@sightmark.com



Europe, Middle East, Africa 94 Iliyantsi Blvd Area PA Iliyantsi - East 1271 Sofia, Bulgaria +359 2 434 3287 sales@sellmarkeu.net